# **TNL** brass



Standard couplings, US interchange, free flow, brass versions.

TNL series couplings are commonly used in US market as an alternative to standard series. Assembled without internal valves they have been designed to maximize flow. Fully interchangeable with TNV versions. Brass construction.

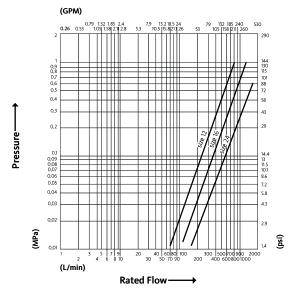


#### **Applications**





#### **Pressure Drop**



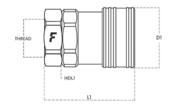
Test performed according to ISO 18869

## **Technical Specifications**

							Burst pressure (MPa)			
dash	Size mm	inch	Working Pressure (MPa)	Flow Rate (I/min)	Spillage (ml)	Force to Connect (N)	Male	Female	Male + Female	
12	20	3/4"	9.5	205	0	50			35	
16	25	1"	7.5	280	0	100			30	
24	37.5	1-1/2"	5.5	450	0	150			22	

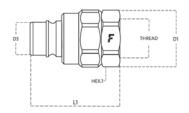
Material	Brass					
Seals	NBR					
Working temperatures	- 25 °C to + 125 °C					
Surface treatment						
Series Interchange	MARKET					

Valve Type	None
Connection	Sleeve Retraction
Disconnection	Sleeve Retraction
Connection Under Pressure	Not Allowed   □



## **TNL** brass

Si	ze		FEMALE								
mm	inch	Thread Type	Standard	Thread	Part Number	L (L1 + 1 mm	Thread) inch	D1 mm inch		HE mm	X1 inch
12.5	1/2"	F NPTF	ANSI B1.20.3	NPTF 3/4" FEMALE	TNL 12 GAS F 5	42	1.65	42	1.65	34	1.34
25	1''	F NPTF	ANSI B1.20.3	NPTF 1" FEMALE	TNL 16 NPT F 5	51	2.01	52.5	2.07	48	1.89
37.5	1-1/2"	F BSPP	ISO 1179-1	BSPP 1-1/2" FEMALE	TNL 24 GAS F 5	91	3.58	70	2.76	65	2.56



Size Thread details					MALE								
mm	inch	Thread Type	Standard	Thread	Part Number	L (L1 + Thread) mm inch		D1 mm inch		D3 mm inch		HEX1 mm inch	
12.5	1/2"	F NPTF	ANSI B1.20.3	NPTF 3/4 FEMALE	TNL 12 GAS M 5	45.5	1.79	38	1.50	-	-	36	1.42
25	1"	F NPTF	ANSI B1.20.3	NPTF 1" FEMALE	TNL 16 NPT M 5	68	2.68	50.5	1.99	29.7	1.17	46	1.81
37.5	1-1/2"	F BSPP	ISO 1179-1	BSPP 1-1/2" FEMALE	TNL 24 GAS M 5	85	3.35	70	2.76	43.5	1.71	65	2.56

# **TNL brass Accessories and Spares**





### **PVC dust protections**





### **Aluminium dust protections**

