OGVFR

Screw to Connect couplings, Lloyd's certified, suitable for Oil & Gas applications.

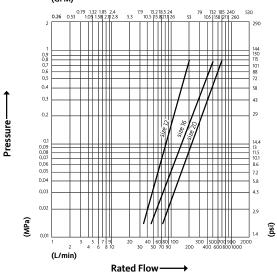
Robust sleeve design, poppet valve and ACME connection thread. Thanks to special components and seals, OGVFR couplings are API 16 D certified and suitable for BOP applications.

Applications



Pressure Drop

(GPM)



Test performed according to ISO 18869

0

Tech	nica	l Spe	ecifications						
							Bur	st pressure	(MPa)
	Size		Working Pressure	Flow Rate	Spillage	Force to Connect	Male	Female	Male
dash	mm	inch	(MPa)	(l/min)	(ml)	(N)			+ Female
12	20	3/4"	34.5	120	8	0	168	160	165
16	25	1"	34.5	230	18	0	165	165	172

21

320

1-1/4"

34.5

20

31.5

Material	Steel
Seals	SPECIAL
Working temperatures	вор
Surface treatment	MATE 500 (CrIII); Paint
Series Interchange	MARKET

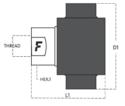
Valve Type	Poppet					
Connection	Screw to Connect					
Disconnection	Unscrew to Disconnect					
Connection Under Pressure	Allowed Residual D>D					

180

200

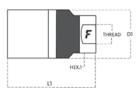
e

178



OGVFR

Si	ze		TI	nread details							
mm	inch	Thread Type	Standard	Thread	Part Number	L (L1 + 1 mm	Thread) inch	·		HE mm	X1 inch
20	3/4"	F NPSF	ANSI B1.20.3	NPSF 3/4 FEMALE	OGVFR12 34NPS F	72.2	2.84	65	2.56	32	1.26
25	1"	F NPSF	ANSI B1.20.3	NPSF 1 FEMALE	OGVFR16 1NPS F	87.6	3.45	105.5	4.15	41	1.61
31.5	1-1/4"	F NPTF	ANSI B1.20.3	NPTF 1-1/4" FEMALE	OGVFR20 114NPTF	111.9	4.41	118.2	4.65	50	1.97



Size			Thread	details	MALE								
mm inch		Thread Type	Standard	Thread	Part Number	L (L1 + ' mm	Thread) inch	D mm	1 inch	D mm	3 inch	HE mm	X1 inch
20	3/4"	F NPSF	ANSI B1.20.3	NPSF 3/4 FEMALE	OGVFR12 34NPS M	83.1	3.27	44.4	1.74			32	1.26
25	1"	F NPSF	ANSI B1.20.3	NPSF 1 FEMALE	OGVFR16 1NPS M	106	4.17	57.1	2.25			41	1.61
31.5	1-1/4"	F NPTF	ANSI B1.20.3	NPTF 1-1/4" FEMALE	OGVFR20 114NPTM	136.5	5.37	66.4	2.62			50	1.97

OGVFR Accessories and Spares



Aluminium dust protections

